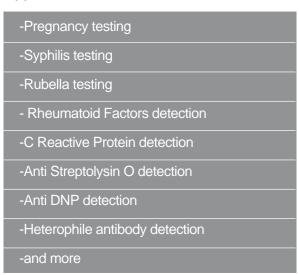
Latex Glass Slides

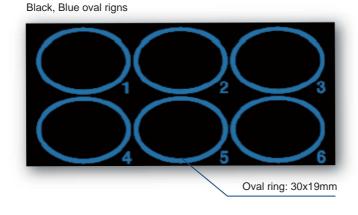


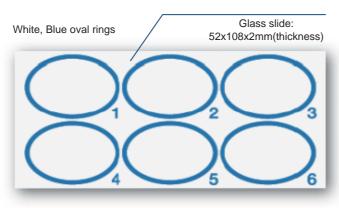
The glass slide is specially designed for Latex Agglutination and Coagulation tests. The hydrophilic, glossy surface ensures specimens and reagents to be mixed thoroughly and efficiently, meanwhile the hydrophobic rings provide a clear demarcation of the active working area, to avoid the flow of reagents and specimens out of testing area during experimental operation. And the complete printed rear side in a sharp contrast with the active working area, provides an efficient agglutination platform to assist in both work and judgment.

- 2mm thick glass plate with ground edges, for optimal safety
- Color rings printed on the front side of the plates, to prevent liquid from over flow
- The plates with a black rear side, for use with white Latex
- The plates with a white rear side, for use with colored Latex

Applications

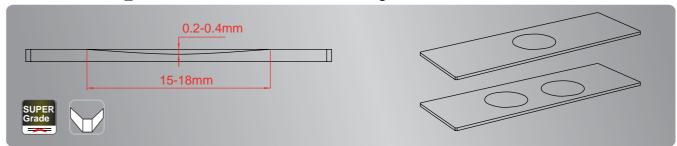






P/N	REAR SIDE	FRONT SIDE	PACKING
0382-0001-13	black	Red oval rings	50pcs/box, 400pcs/carton
0382-0001-02	black	Blue oval rings	50pcs/box, 400pcs/carton
0382-0001-08	black	Green oval rings	50pcs/box, 400pcs/carton
0382-0001-16	black	White oval rings	50pcs/box, 400pcs/carton
0382-0002-13	white	Red oval rings	50pcs/box, 400pcs/carton
0382-0002-02	white	Blue oval rings	50pcs/box, 400pcs/carton
0382-0002-01	white	Black oval rings	50pcs/box, 400pcs/carton

Microscope Slides with Cavity



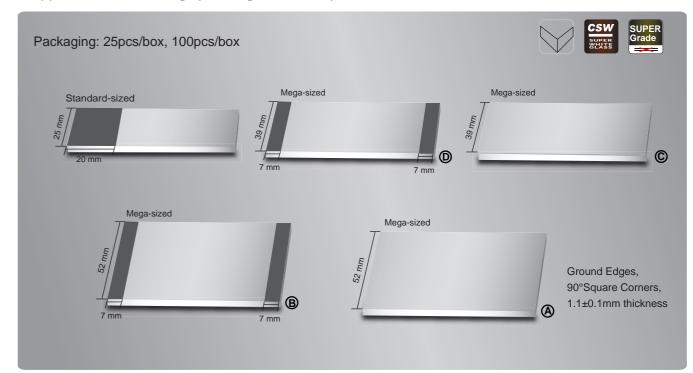
Designed for examining living micro-organisms, such as bacteria and yeast in hanging drops

- Dimensions: 25.4mm×76.2mm, Thickness: 1.1±0.1mm
- Ground Edges, 45° clipped corner
- Cavity Dia.: 15-18mm, Cavity Depth: 0.2-0.4mm

P/N	CAT.NO	SPECIFICATION	PACKING
2306-0001	10127103P	Single circle	50pcs/box, 2,500pcs/carton
2306-0002	10127103PX	Single circle	72pcs/box, 1,440pcs/carton
2306-0003	10127104P	Double circle	50pcs/box, 2,500pcs/carton
2306-0004	10127104PX	Double circle	72pcs/box, 1,440pcs/carton

Mega-Sized Microscope Slides

Supplied for use with large pathological tissue specimens



Regular Microscope Slides

csw	SUPER GRADE	MARKING AREA	DIM.
0350-0001	0350-0101	Plain	76.0×52.0mm
0350-0002	0350-0102	Frosted at 2 sides of 1slide End with 7mm depth	76.0×52.0mm
0351-0001	0351-0101	Plain	76.0×39.0mm
0351-0002	0351-0102	Frosted at 2 sides of 1slide End with 7mm depth	76.0×39.0mm

Adhesion Microscope Slides

csw	SUPER GRADE	MARKING AREA	DIM.
0350-2001	0350-2101	Plain	76.0×52.0mm
0350-2002	0350-2102	Frosted at 2 sides of 1slide End with 7mm depth	76.0×52.0mm
0351-2001	0351-2101	Plain	76.0×39.0mm
0351-2002	0351-2102	Frosted at 2 sides of 1slide End with 7mm depth	76.0×39.0mm



MICROSCOPE SLIDES & MICROSCOPE COVER GLASS

19